# WHITLEY COUNTY COMMUNITY CORRECTIONS - 2020 Q3

#### WORK RELEASE

	July	Aug	Sept
Ave Daily Population	37.8	34.4	37.2
Male	28.8	27.5	30.3
Female	9.0	6.9	6.9
Ave Daily Population	July	Aug	Sept
Adults Total	40.42	35.71	39.80
Felony	33.81	30.65	34.47
Misdemeanor	6.61	5.06	5.33
Pre-Trial	1.00	1.00	1.70
Felony	1.00	1.00	1.70
Misdemeanor	0.00	0.00	0.00

Sept

39.60

35.93

3.67

0.10

39.70

2

AM

CM

Aug

44.65

42.13

2.52

0.00

44.65

Julv

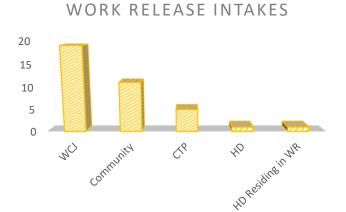
42.23

39.10

3.13

42.23

0





### HOME DETENTION

Ave Daily Population

Misdemeanor

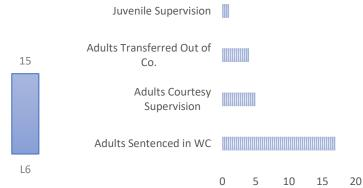
Adults Total

Felony

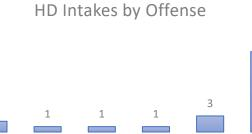
Juvenile

TOTAL

# HD REFERRAL SOURCES



Liane Minier, WCCC Data Analyst Iminier@whitleygov.com | 260.248.3113



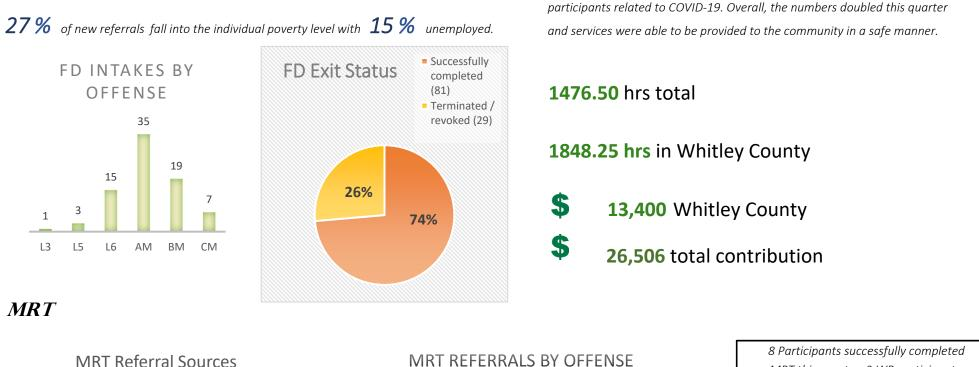
L3

L5

AF

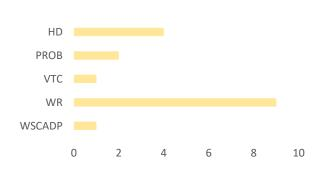
## FORENSIC DIVERSION

FD received **80** new referrals this quarter, up from 69 referrals Q2.

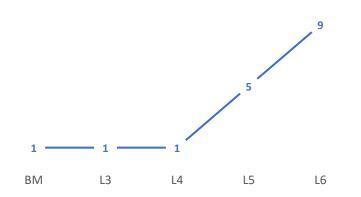



**COMMUNITY SERVICE** 

CS continued to limit Crew at 4 people daily, however often had only 2-3









#### VETERAN'S TREATMENT COURT

	Jul	Aug	Sep
Total Participants	8	7	8
ADP	9.87	7.90	8.00
Felony	7.87	5.90	6.00
Misdemeanor	2.00	2.00	2.00
Transfer VTC Out	1.00	1.00	0.00
Screens	5	1	4
Eligible	1	0	1
Courtesy Transfer	4	3	2

## **EMPLOYMENT SER VICES**

#### **Employment Services**



## PRETRIAL SERVICES

Pretrial services supervision this quarter has included only misdemeanors and Level 6 felony offenses.

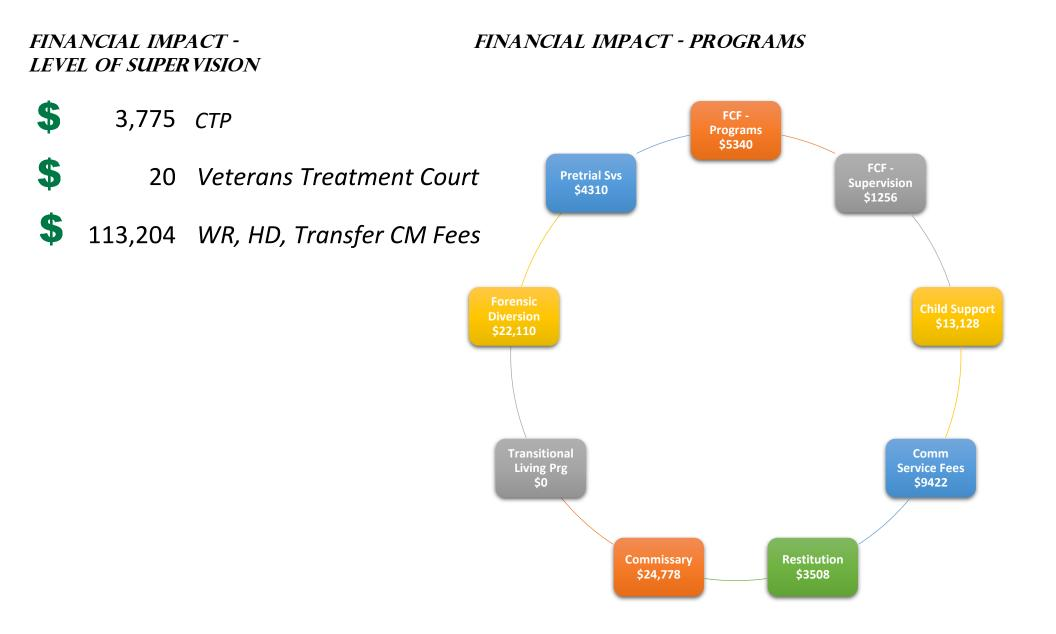


#### Average Days on Supervision

There has been a total of **377 cases** closed since the start of the PTS program, with 323 (86%) being completions.

#### Completion by Risk

	High	Moderate	Low	Total
Completed	1	14	17	32
Completed w/ Technical Viol	1			1
Terminated d/t FTA	1			1
Terminated d/t new Felony		1	1	2
Terminated d/t new Misd		1		1
Terminated d/t Technical Viol			1	1
Grand Totals	3	16	19	38



Liane Minier, WCCC Data Analyst Iminier@whitleygov.com | 260.248.3113